

Phillip Securities Webinar

3 November 2022



Outline

	9M 2022 Key Highlights	3
-	Financial & Portfolio Highlights	8
-	Market Review	18
	Additional Information	22

IMPORTANT NOTICE: The past performance of Keppel REIT is not necessarily indicative of its future performance. Certain statements made in this presentation may not be based on historical information or facts and may be "forward-looking" statements due to a number of risks, uncertainties and assumptions. Representative examples of these factors include (without limitation) general industry and economic conditions, interest rate trends, cost of capital and capital availability, competition from similar developments or shifts in expected levels of property rental income, changes in operating expenses, including employee wages, benefits and training, property expenses and governmental and public policy changes, and the continued availability of financing in the amounts and terms necessary to support future business.

Prospective investors and unitholders of Keppel REIT ("Unitholders") are cautioned not to place undue reliance on these forward-looking statements, which are based on the current view of Keppel REIT Management Limited, as manager of Keppel REIT (the "Manager") on future events. No representation or warranty, express or implied, is made as to, and no reliance should be placed on, the fairness, accuracy, completeness or correctness of the information, or opinions contained in this presentation. None of the Manager, the trustee of Keppel REIT or any of their respective advisors, representatives or agents shall have any responsibility or liability whatsoever (for negligence or otherwise) for any loss howsoever arising from any use of this presentation or its contents or otherwise arising in connection with this presentation. The information set out herein may be subject to updating, completion, revision, verification and amendment and such information may change materially. The value of units in Keppel REIT ("Units") and the income derived from them may fall as well as rise. Units are not obligations of, deposits in, or guaranteed by, the Manager or any of its affiliates. An investment in Units is subject to investment risks, including the possible loss of the principal amount invested.

Investors have no right to request the Manager to redeem their Units while the Units are listed. It is intended that Unitholders may only deal in their Units through trading on Singapore Exchange Securities Trading Limited ("SGX-ST"). Listing of the Units on SGX-ST does not guarantee a liquid market for the Units.

Constituent of:





FTSE ST Large & Mid Cap Index

FTSE4G00D Developed & FTSE4G00D ASEAN 5 Index

© EPRA Nareit.

FTSE EPRA Nareit Global Developed Index



GPR 250 Index Series



MSCI Singapore Small Cap Index





9M 2022 Key Highlights

To reward the unwavering support of Keppel REIT's Unitholders, an additional \$100 million from accumulated capital gains will be distributed over the next five years leading up to its 20th anniversary in 2026





Up 3.4% y-o-y

Healthy Aggregate Leverage **38.4%**

As at 30 Sep 2022

All-in interest rate

2.13% p.a.

72% of borrowings are on fixed rate as at 30 Sep 2022



Improved Portfolio Occupancy

96.8%

As at 30 Sep 2022

Long Portfolio WALE

6.1 years

Top 10 tenants' WALE at 10.5 years As at 30 Sep 2022

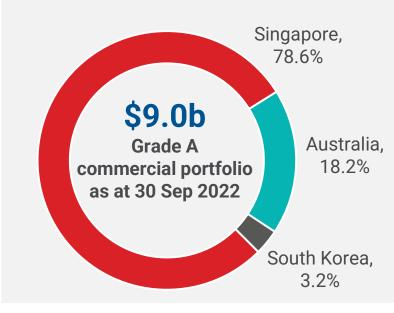
Singapore Properties Achieved WELL Health-Safety Rating

100%

Both Marina Bay Financial Centre and One Raffles Quay received WELL Health-Safety Rating in Sep 2022

Pan-Asian Portfolio with Income Resilience

Anchored in key business districts of Singapore, Australia and South Korea







Committed to Delivering Stable Income & Sustainable Returns

Portfolio Optimisation

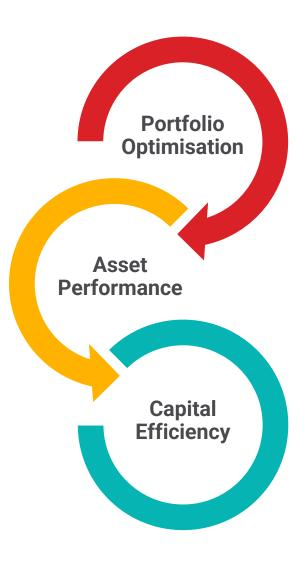
- Improve yield by enhancing Keppel REIT's portfolio of quality assets through strategic acquisitions and divestments
- Provide income stability and long-term capital appreciation of portfolio, anchored by prime CBD assets in Singapore and across different markets

Asset Performance

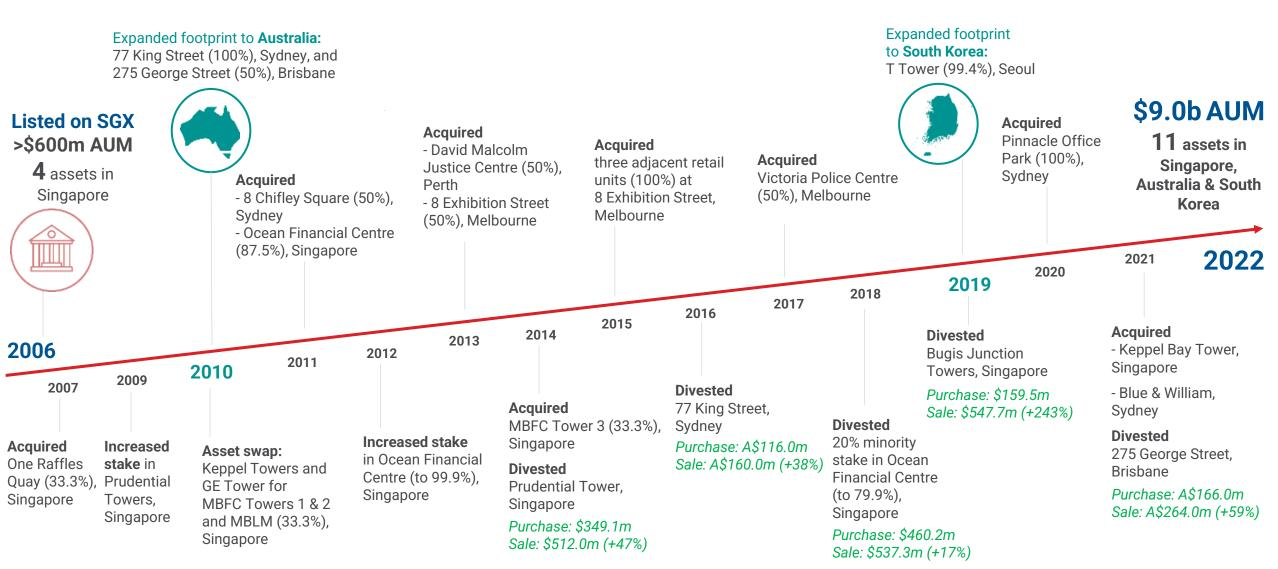
- Drive individual asset performance with proactive leasing and cost management strategies
- Implement initiatives to future proof assets and enhance sustainability

Capital Efficiency

- Optimise capital structure to reduce borrowing costs and improve returns
- Manage debt maturities and hedging profiles to reduce risk



Well-Executed Portfolio Optimisation Strategy





To Distribute an Additional \$100m Over the Next Five Years to Celebrate Keppel REIT's 20th Listing Anniversary in 2026

- Accumulated capital gains through successful execution of portfolio optimisation since listing in 2006
- To celebrate Keppel REIT's 20th anniversary in 2026, we will distribute \$100m of Anniversary Distribution out of accumulated capital gains as an appreciation to Unitholders for their support
- Distribute \$20m annually, such distributions to be made semi-annually
- Keppel REIT will continue to drive its portfolio optimisation strategy to create value and deliver sustainable total returns to Unitholders

Strategic entry into Japan with the Acquisition of Ginza 2-Chome¹



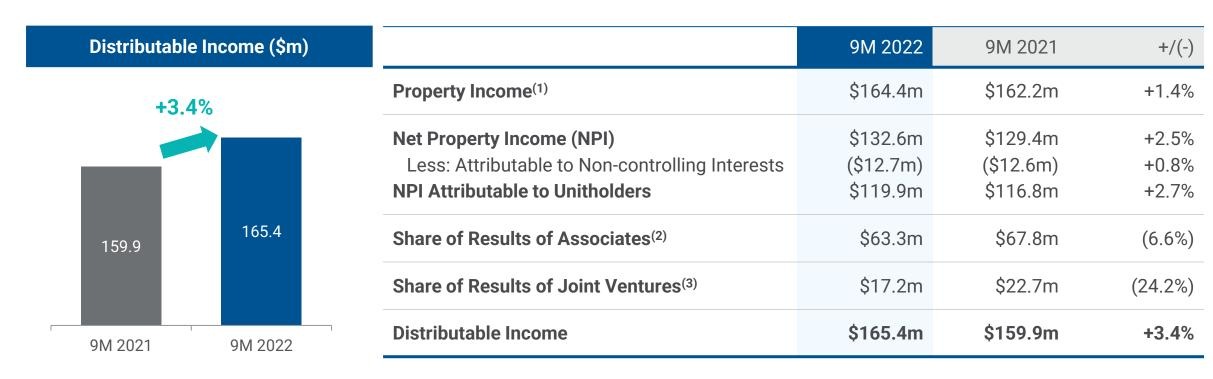
- ✓ Ginza 2-chome is a freehold boutique office building located in Chuo ward, one of Tokyo's core 3 wards
- ✓ A quality addition that complements and enhances KREIT's Pan-Asian portfolio and creates long-term value for Unitholders
- ✓ Enjoys excellent connectivity
- ✓ Acquisition consideration of JPY8.83 billion / S\$84.4 million²
- ✓ NPI yield of 3.1%³ and DPU accretion of 0.5%⁴ when fully leased
- ✓ Acquisition will be fully funded by debt
- **✓ Expected to complete the acquisition by end November 2022**
- 1. The acquisition of Ginza 2-chome was announced on 28 October 2022.
- 2. Based on Keppel REIT's effective interest of 98.47% in the Property and an exchange rate of JPY100 to S\$0.9553 as at 24 October 2022.
- 3. The fully leased NPI yield of 3.1% is before taking into account any potential leasing commission and rent-free incentives arising from the leasing up of vacant space and is in line with the market convention of how yields are quoted in Japan.
- 4. Pro forma effect on the DPU of Keppel REIT for the financial year ended 31 December 2021, assuming the acquisition was completed on 1 January 2021.





9M 2022 Distributable Income Increased 3.4%

9M 2022 Distributable Income increased 3.4% year-on-year, mainly due to the acquisition of Keppel Bay Tower in May 2021 and adjustments of income tax expense for previous years, partially offset by the divestment of 275 George Street in July 2021 and lower contribution from 8 Chifley Square



⁽¹⁾ Property income relates to income from directly-held properties including Ocean Financial Centre, 50% interest in 8 Exhibition Street office building and 100% interest in the three adjacent retail units, 50% interest in Victoria Police Centre, Pinnacle Office Park, T Tower, Keppel Bay Tower after it was acquired on 18 May 2021 and 50% interest in 275 George Street before it was divested on 30 Jul 2021.

⁽³⁾ Share of results of joint ventures relates to Keppel REIT's 50% interests in 8 Chifley Square and David Malcolm Justice Centre.





⁽²⁾ Share of results of associates relates to Keppel REIT's one-third interests in One Raffles Quay and Marina Bay Financial Centre.

Prudent Capital Management

- Aggregate leverage remained healthy at 38.4%
- 9M 2022 all-in interest rate was 2.13% p.a.
- 72% of the borrowings are on fixed rates
- AUD and KRW denominated loans formed ~22%
 and ~4% of total portfolio borrowings respectively⁽¹⁾
- Income from Australia and South Korea are hedged up to 18 months
- Achieved sustainability-focused funding of 50%⁽¹⁾

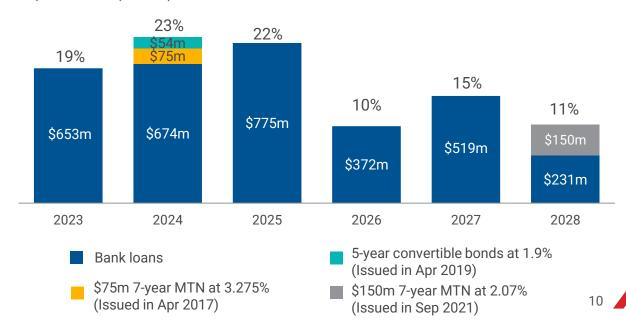
- This includes Keppel REIT's share of external borrowings accounted for at the level of associates.
- (2) Computed based on trailing 12 months EBITDA (excluding effects of any fair value changes of derivatives and investment properties, and foreign exchange translation), over trailing 12 months interest expense, borrowing-related fees and distributions on hybrid securities.
- (3) Refers to changes to SOR/SORA/BBSW for applicable loans on floating rates.
- (4) Computed based on DPU of 5.82 cents for FY 2021.



As at 30 Sep 2022						
Interest Coverage Ratio ⁽²⁾	3.6x					
All-in Interest Rate	2.13% p.a.					
Aggregate Leverage	38.4%					
Weighted Average Term to Maturity	2.8 years					
Borrowings on Fixed Rates	72%					
Sensitivity to Interest Rates (3)	+50 bps = ~0.12 cents/~2.1% ⁽⁴⁾ ↓ in DPU p.a.					

Debt Maturity Profile

(As at 30 Sep 2022)



Diversified Pan-Asian Portfolio of Prime Commercial Assets

\$9.0b portfolio of prime quality assets anchored across different markets enhance income stability and long-term growth opportunities

Pinnacle Office Park, Sydney

100% Interest Occupancy: 88.8%

8 Chifley Square, Sydney

50% Interest Occupancy: 82.0%



T Tower, Seoul 99.4% Interest

Occupancy: 98.6%



Ocean Financial Centre

79.9% Interest Occupancy: 96.1%



100% Interest (Under Development)



Australia

18.2%



Singapore 78.6%



Marina Bay Financial Centre 33.3% Interest

Occupancy: 98.6%



Occupancy: 93.7%



50% Interest Occupancy: 100%



David Malcolm Justice Centre, Perth

50% Interest Occupancy: 100%



One Raffles Quay

33.3% Interest Occupancy: 100%



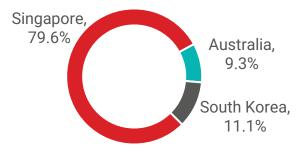






9M 2022 Portfolio Performance





Total Leases Committed

~1,686,100 sf

(Attributable ~830,100 sf)

Retention Rate

82%

Renewal, 67.2% New, 32.8%

New leasing demand and expansions from:

Technology, media and telecommunications	26.1%	
Manufacturing and distribution	19.4%	
Banking, insurance and financial services	16.6%	
Real estate and property services	11.5%	
Legal	5.3%	
Services	5.0%	
Accounting and consultancy services	2.5%	
Energy, natural resources, shipping and marine	2.4%	
Retail and F&B	2.2%	
Others	9.0%	

As at 30 Sep 2022:

96.8%

Portfolio committed occupancy

10.5 years

Top 10 tenants' WALE

6.1 years

Portfolio WALE

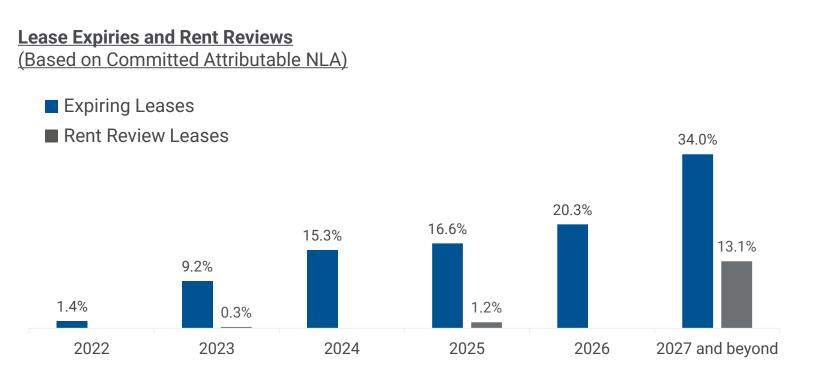
- Singapore portfolio: 3.1 years
- Australia portfolio: 13.1 years
- South Korea portfolio: 3.7 years



(1) Based on committed attributable area.

Well-spread Lease Expiry Profile

- Average signing rent for Singapore office leases⁽¹⁾ concluded in 9M 2022 was \$11.47 psf pm, reflecting robust demand for prime office space
- Average expiring rents of Singapore office leases⁽²⁾(psf pm): \$10.06 in 2022, \$11.35 in 2023 and \$10.97 in 2024





- (1) Weighted average for Ocean Financial Centre, Marina Bay Financial Centre and One Raffles Quay.
- (2) Weighted average based on attributable NLA of office lease expiries and rent reviews in Ocean Financial Centre, Marina Bay Financial Centre and One Raffles Quay.



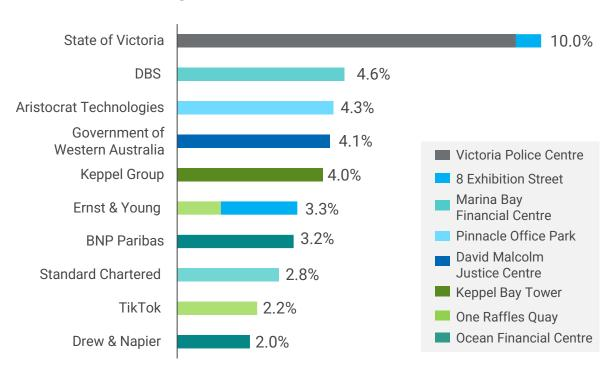
Established and Diversified Tenant Base

 Keppel REIT has a diversified tenant base of 411⁽¹⁾ tenants, many of which are established blue-chip corporations

Tenant Business Sector	%
Banking, insurance and financial services	29.0%
Government agency	14.9%
Technology, media and telecommunications	14.1%
Manufacturing and distribution	7.5%
Legal	7.0%
Energy, natural resources, shipping and marine	6.7%
Real estate and property services	6.3%
Accounting and consultancy services	5.2%
Services	3.2%
Retail and food & beverage	2.7%
Others	3.4%
Total	100%

 Top 10 tenants take up 40.5% of NLA and contribute 35.2% of gross rent

Top 10 Tenants






Blue & William on Track to Complete by Mid-2023

- Blue & William reached structural completion in Sep 2022 and has entered the next phase of development with installation of the distinctive terracotta façade
- Development on track to complete by mid-2023
- In advanced negotiations with a few prospective tenants

Progress photos of the construction of Blue & William







Health-Safety Excellence

Marina Bay Financial Centre and One Raffles Quay achieved WELL Health-Safety Rating in Sep 2022, all Keppel REIT's Singapore properties are WELL certified





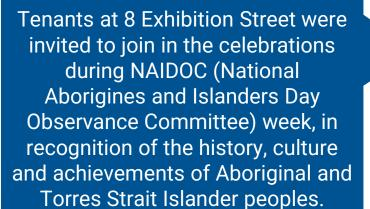
2022 Global Real **Estate Sustainability Benchmark (GRESB)**

- Maintained Green Star Status
- "A" for public disclosure

Keppel REIT has commenced disclosing its environmental data on **CDP from 2022**











"No Space for Waste" mobile exhibition at One Raffles Quay and Marina Bay Financial Centre, featuring an interactive exhibition that encourages viewers to adopt green practices to make their workplace more sustainable and waste-free.





Sustainable and Future Ready Portfolio with ESG Excellence

Keppel REIT's ESG Targets

Environmental Stewardship

- Halve Scope 1 and 2 emissions by 2030 from 2019 levels
- Reduce energy and water usage
- Increase renewable energy usage
- Increase waste recycling rate

Responsible Business

- Uphold high standards of corporate governance and risk management
- Attain green certification for all properties by 2023
- Achieved sustainability-focused funding of 50% since Jun 2022

People and Community

- Provide a safe and healthy workplace
- Invest in developing and training its people
- Uplift communities wherever it operates
- To have approximately 30% of female directors on the Board



ESG Benchmarks

- MSCI ESG 'A' Rating
- ISS ESG Corporate Rating **Prime status**
- Global Real Estate Sustainability Benchmark (GRESB) Green Star status; 'A' rating for Public Disclosure



ESG Indices

- iEdge SG ESG Transparency Index and ESG Leaders Index
- iEdge-UOB APAC Yield Focus Green REIT Index
- Morningstar Singapore REIT Yield Focus Index
- Solactive CarbonCare Asia Pacific Green REIT Index



Green Credentials and Green Financing

- All Singapore office assets have maintained **BCA Green Mark Platinum** certification
- 9 out of 10 operational properties are green certified. T Tower in Seoul is targeting green certification by end-2022
- 5 Stars and above in the NABERS Energy rating for majority of the operational Australian assets
- Fully powered by renewable energy: Keppel Bay Tower, 8 Exhibition Street and Victoria Police Centre
- Carbon neutral: 8 Exhibition Street and Victoria Police Centre
- Approximately 50% of Keppel REIT's total borrowings are green

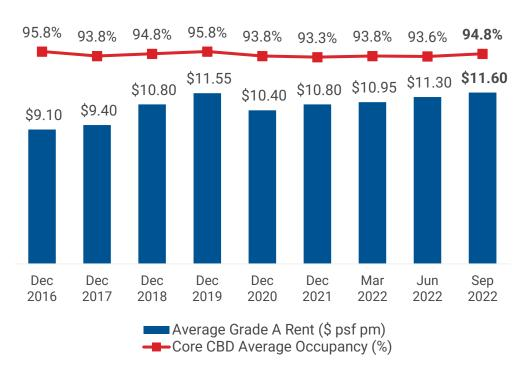




Singapore Office Market

Average core CBD Grade A office rents increased to \$11.60 psf pm and average occupancy in core CBD increased to 94.8% in 3Q 2022

Grade A Rent and Core CBD Occupancy



Source: CBRE, 3Q 2022.

Demand and Supply (million sf)



Key Upcomin	g Supply in CBD ⁽²⁾	sf
4Q 2022	Guoco Midtown	709,100
2023	IOI Central Boulevard Towers	1,258,000
2024	333 North Bridge Road Keppel Towers Redevelopment	40,000 613,500

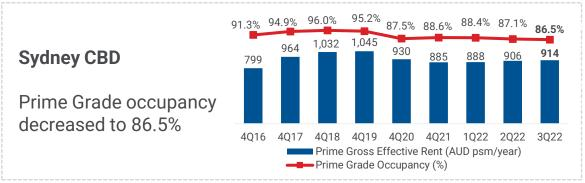
⁽¹⁾ Based on URA data on historical net demand and supply of office space in Downtown Core and Rest of Central Area as at 2Q 2022. Supply is calculated as net change of stock over the year and may include office stock removed from market due to demolitions or change of use.

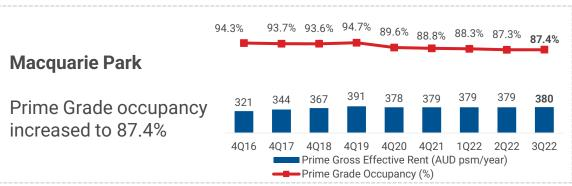





⁽²⁾ Based on CBRE data on CBD Core and CBD Fringe.

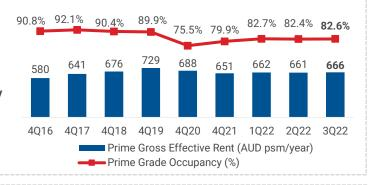
Australia Office Market





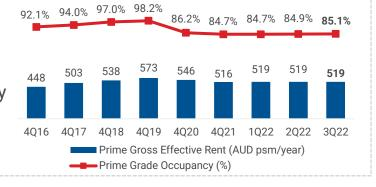


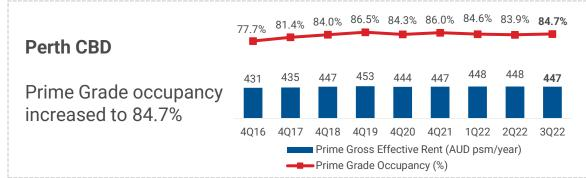
Prime Grade occupancy increased to 82.6%



Melbourne CBD

Prime Grade occupancy increased to 85.1%



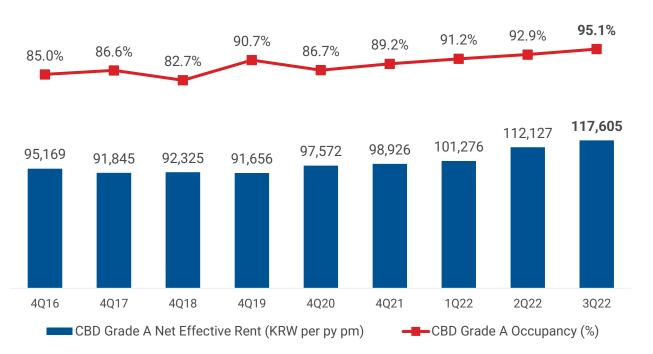




Seoul Office Market

CBD Grade A occupancy increased to 95.1% in 3Q 2022

CBD Grade A Rent and Occupancy









Ginza 2-Chome, Tokyo

Address	2-15-2, Ginza, Chuo-ku, Tokyo			
Land Tenure	Freehold			
Gross Floor Area (GFA)	1,542.3 tsubo / 5,098.6 sqm ¹			
Net Lettable Area (NLA)	1,036.7 tsubo / 3,427.1 sqm			
No. of Floors	1 basement and 8 floors			
WALE (as at 28 October 2022)	3.4 years			
Completion Date	August 2008			
Effective Interest	98.47%			
Effective Consideration	JPY8.83 billion / S\$84.4 million ²			
Property Valuation	JPY9.1 billion ³			
Fully Leased NPI Yield	3.1% ⁴			
DPU Accretion	0.5% ⁵			
Environmental Credentials	CASBEE A Rating ⁶			



- 1. 1 tsubo is equivalent to 3.30579 sqm.
- 2. Based on Keppel REIT's effective interest of 98.47% in the Property, the remaining 1.53% effective interest will be held by Keppel Capital Japan. The total purchase consideration for 100% interest in the Property is JPY8.97 billion (approximately \$\$85.7 million). Based on an exchange rate of JPY100 to \$\$0.9553 as at 24 October 2022.
- 3. Independent valuation (on 100% basis) as at 1 October 2022, by JLL Morii Valuation & Advisory K.K. The independent valuation was prepared primarily using the Discounted Cash Flow Approach with reference to the Direct Capitalisation Approach and Cost Approach.
- 4. The fully leased NPI yield of 3.1% is before taking into account any potential leasing commission and rent-free incentives arising from the leasing up of vacant space and is in line with the market convention of how yields are quoted in Japan.
- 5. Pro forma effect on the DPU of Keppel REIT for the financial year ended 31 December 2021, assuming the acquisition was completed on 1 January 2021.
- 5. Developed in 2001, CASBEE (Comprehensive Assessment System for Built Environment Efficiency) is a method for evaluating and rating the environmental performance of buildings and one of the more widely adopted green certifications in Japan.



Singapore Portfolio Valuations

Valuation based on	31 Dec 2021	30 Jun 2022	Variand	e	30 Jun 2022	Cap Rate	
attributable interest	01 000 2021	00 0411 2022	S\$	%	00 0411 2022		
Ocean Financial Centre (79.9% interest)	S\$2,066.2m	S\$2,086.2m	S\$20.0m	1.0	S\$2,987psf	3.50%	
Marina Bay Financial Centre	Towers 1 & 2, and MBLM ⁽¹⁾ : S\$1,683.3m	S\$1,711.0m	S\$27.7m	1.6	S\$2,965psf	3.30%	
(33.3% interest)	Tower 3: S\$1,265.3m	S\$1,285.0m	S\$19.7m	1.6	S\$2,891psf	3.25%	
One Raffles Quay (33.3% interest)	S\$1,250.0m	S\$1,269.0m	S\$19.0m	1.5	S\$2,877psf	3.50%	
Keppel Bay Tower (100% interest)	S\$674.7m	S\$685.0m	S\$10.3m	1.5	S\$1,774psf	3.55%	
Singapore Portfolio	S\$6,939.5m	S\$7,036.2m	S\$96.7m	1.4			



(1) Refers to Marina Bay Link Mall.

Overseas Property Valuations

Valuation based on	Local Currency (A\$/KRW) Variance		S\$		Variance		30 Jun 2022 Cap Rate			
Keppel REIT's interest	31 Dec 2021	30 Jun 2022	A\$/KRW	%	31 Dec 2021	30 Jun 2022	S\$	%	30 Juli 2022	(%)
8 Chifley Square ⁽¹⁾ (50% interest)	A\$234.5m	A\$235.0m	A\$0.5m	0.2	S\$228.5m	S\$231.5m	S\$3.0m	1.3	A\$24,310 psm	4.63
Pinnacle Office Park ⁽¹⁾ (100% interest)	A\$310.0m	A\$313.0m	A\$3.0m	1.0	S\$302.1m	S\$308.3m	S\$6.2m	2.1	A\$8,969 psm	5.25
Blue & William ^(1,2) (100% interest)	A\$166.8m	A\$198.2m	A\$31.4m	18.8	S\$162.5m	S\$195.2m	S\$32.7m	20.1	n.a.	4.50
8 Exhibition Street ^(1,3) (50% interest)	A\$294.4m	A\$298.6m	A\$4.2m	1.4	S\$286.9m	S\$294.2m	S\$7.3m	2.5	A\$13,141 psm	5.00
Victoria Police Centre ⁽¹⁾ (50% interest)	A\$405.0m	A\$420.0m	A\$15.0m	3.7	S\$394.7m	S\$413.7m	S\$19.1m	4.8	A\$12,414 psm	4.25
David Malcolm Justice Centre ⁽¹⁾ (50% interest)	A\$237.5m	A\$237.5m	-	-	S\$231.4m	S\$234.0m	S\$2.5m	1.1	A\$15,237 psm	5.38
Australia Portfolio	A\$1,648.2m	A\$1,702.3m	A\$54.1m	3.3	S\$1,606.2m ⁽⁵⁾	S\$1,676.9m ⁽⁵⁾	S\$70.8m ⁽⁵⁾	4.4		
T Tower ⁽⁴⁾ (99.4% interest)	KRW 272.0b	KRW 274.6b	KRW 2.6b	0.9	S\$313.1m	S\$304.5m	(S\$8.6m)	(2.7)	KRW 22.0m/py	3.85
Total Portfolio					S\$8,858.8m	S\$9,017.6m	S\$158.9m ⁽⁵⁾	1.8		



Based on the exchange rates of A\$1=S\$0.9745 as at 31 Dec 2021 and A\$1=S\$0.9851 as at 30 Jun 2022.

Under development and based on "as-is" valuation as at 30 Jun 2022.

Includes 100% interest in the three adjacent retail units.

Based on the exchange rate of KRW 1,000 = S\$1.151 as at 31 Dec 2021 and KRW 1,000 = \$\$1.109 as at 30 Jun 2022.

Due to rounding to the nearest 1 decimal place, numbers in the table may not add up exactly to the total.

Portfolio Information: Singapore

<u>As at</u> 30 Sep 2022	Ocean Financial Centre I	Marina Bay Financial Centre ⁽⁴⁾	One Raffles Quay	Keppel Bay Tower
Attributable NLA	697,855 sf	1,021,834 sf	441,048 sf	386,223 sf
Ownership	79.9%	33.3%	33.3%	100.0%
Principal tenants ⁽¹⁾	BNP Paribas, Drew & Napier, The Executive Centre	DBS Bank, Standard Chartered Bank, HSBC	TikTok, Deutsche Bank, Ernst & Young	Keppel Group, Pacific Refreshments, BMW Asia
Tenure	99 years expiring 13 Dec 2110	99 years expiring 10 Oct 2104 ⁽⁵⁾ and 7 Mar 2106 ⁽⁶⁾	99 years expiring 12 Jun 2100	99 years expiring 30 Sep 2096
Purchase price (on acquisition)	331 838 DIII(°)	S\$1,426.8m ⁽⁵⁾ S\$1,248.0m ⁽⁶⁾	S\$941.5m	S\$657.2m
Valuation ⁽²⁾	S\$2,086.2m	S\$1,711.0m ⁽⁵⁾ S\$1,285.0m ⁽⁶⁾	S\$1,269.0m	S\$685.0m
Capitalisation rates	3.50%	3.30% ⁽⁵⁾ ; 3.25% ⁽⁶⁾	3.50%	3.55%

- (1) On committed gross rent basis.
- (2) Valuation as at 30 Jun 2022 based on Keppel REIT's interest in the respective properties.
- (3) Based on Keppel REIT's 79.9% of the historical purchase price.
- (4) Comprises Marina Bay Financial Centre (MBFC) Towers 1, 2 and 3 and Marina Bay Link Mall (MBLM).
- (5) Refers to MBFC Towers 1 and 2 and MBLM.
- Refers to MBFC Tower 3.



Portfolio Information: Australia & South Korea

<u>As at</u> 30 Sep 2022	8 Chifley Square, Sydney	Pinnacle Office Park, Sydney	Blue & William ⁽³⁾ , Sydney (Under Development)	8 Exhibition Street ⁽⁴⁾ , Melbourne	Victoria Police Centre, Melbourne	David Malcolm Justice Centre, Perth	T Tower, Seoul
Attributable NLA	104,055 sf	375,640 sf	152,666 sf	244,487 sf	364,180 sf	167,784 sf	226,949 sf
Ownership	50.0%	100.0%	100.0%	50.0%	50.0%	50.0%	99.4%
Principal tenants ⁽¹⁾	Corrs Chambers Westgarth, QBE Insurance, NSW Business Chamber	Aristocrat Technologies, Konica Minolta, Coles Supermarkets	Pending Practical Completion	Ernst & Young, Amazon, Minister for Finance - State of Victoria	Minister for Finance - State of Victoria	Minister for Works - Government of Western Australia	Hankook Corporation, Philips Korea, SK Communications
Tenure	99 years expiring 5 Apr 2105	Freehold	Freehold	Freehold	Freehold	99 years expiring 30 Aug 2114	Freehold
Purchase price (on acquisition)	A\$165.0m S\$197.8m	A\$306.0m S\$289.9m	A\$327.7m S\$322.2m	A\$168.8m S\$201.3m ⁽⁴⁾	A\$347.8m S\$350.1m	A\$165.0m S\$208.1m	KRW252.6b S\$292.0m
Valuation ⁽²⁾	A\$235.0m S\$231.5m	A\$313.0m S\$308.3m	A\$198.2m ⁽³⁾ S\$195.2m	A\$298.6m S\$294.2m ⁽⁴⁾	A\$420.0m S\$413.7m	A\$237.5m S\$234.0m	KRW274.6b S\$304.5m
Capitalisation rates	4.63%	5.25%	4.50%	5.00%(5)	4.25%	5.38%	3.85%



On committed gross rent basis.

Valuation as at 30 Jun 2022 based on Keppel REIT's interest in the respective properties and the exchange rates of A\$1 = S\$0.9851 and KRW 1,000 = S\$1.109.

Under development and based on "as-is" valuation as at 30 Jun 2022.

Keppel REIT owns a 50% interest in the 8 Exhibition Street office building and a 100% interest in the three adjacent retail units.

Refers to Keppel REIT's 50% interest in the office building and 100% interest in the three adjacent retail units.

